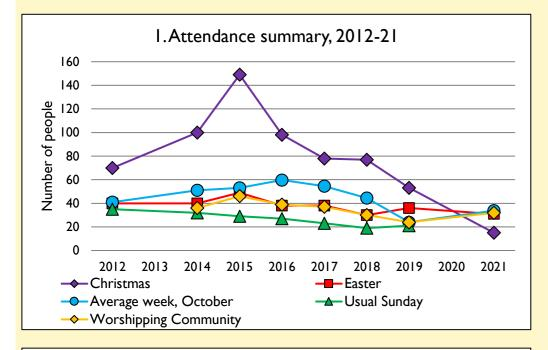
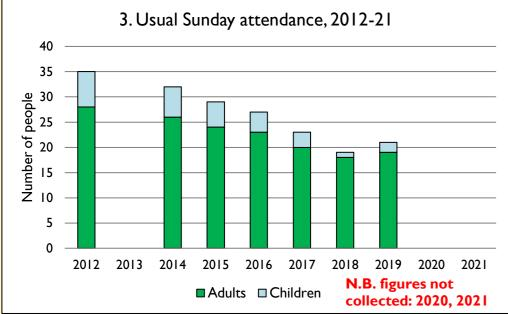
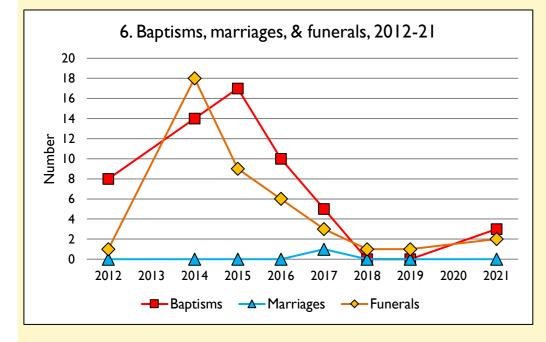
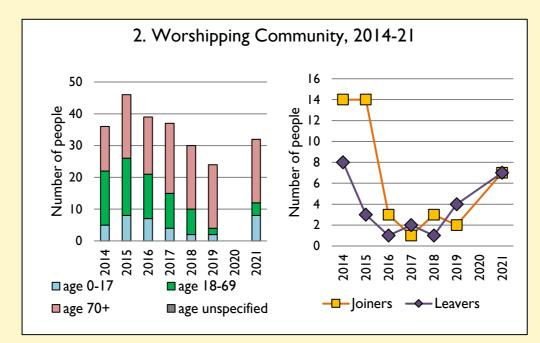
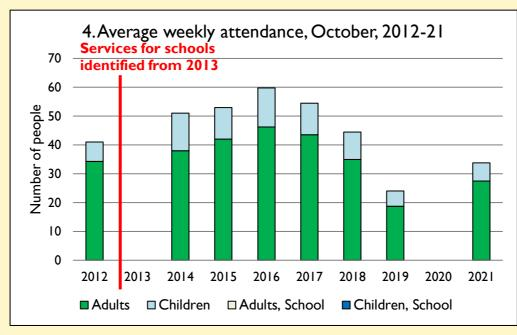
Dashboard for the parish of Accrington St Peter in the Deanery of ACCRINGTON

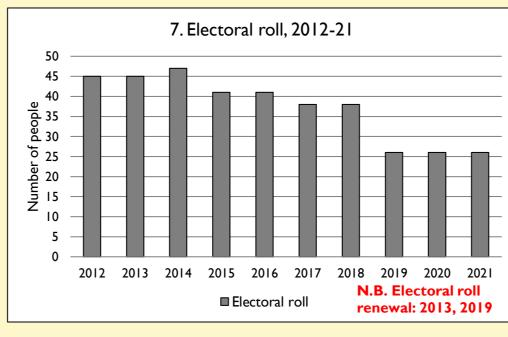




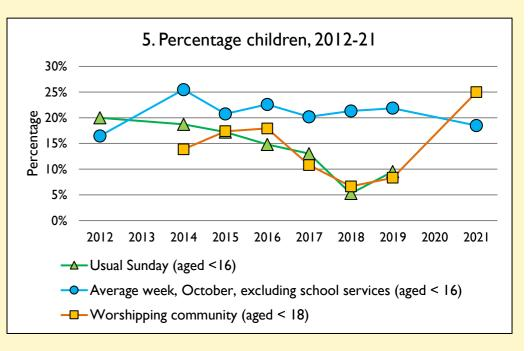








For more detailed census & deprivation info: see http://arcg.is/1RaS4CS https://www.churchofengland.org/researchandstats and http://www2.cuf.org.uk/poverty-england/poverty-map Number of churches in parish (2022): 1 Parish code: 530320



This dash Attendand Average we expressions Easter: East Baptisms: al Marriages: r Funerals: th Because of

Census da Deprivation by the Minis The above se For more in https://www

Variations in attendance from year to year may be the result of changes in the number of churches that submitted returns, or changes in parish/benefice structure. **Number of churches included in returns: 2012 I; 2013 0; 2014 I; 2015 I; 2016 I; 2017 I; 2018 I; 2019 I; 2020 0; 2021 I.** Produced by the Research and Statistics Unit, Church House, Great Smith Street, London SWIP 3AZ. Date of production: 25/5/22. Every effort has been made to ensure that data are reliable. We would be pleased to be notified of any significant errors or omissions by email to statistics.unit@churchofengland.org

Parish census and deprivation summary

Parish population (2018): 8778			
	Parish	Diocese	National
% aged 0-17	33%	21%	21%
% aged 18-44	40%	35%	37%
% aged 45-64	17%	26%	25%
% aged 65 & over	10%	18%	۱6%
% Christian	37%	67%	59%
% non-Christian religion	41%	9%	9%

Parish population (2018): 8778

Parish deprivation rank (IMD, 2019): 81

(1=most deprived parish in the Church of England, 12,307=least deprived)

This dashboard contains figures as submitted by churches currently in the parish **Attendance statistics:** taken from annual Statistics for Mission returns.

Average weekly attendance: attendance at Sunday and midweek church services & fresh expressions in October; Figs I & 5 do not include attendance at services for schools. Easter: Easter Eve & Easter Day; Christmas: Christmas Eve & Christmas Day. Baptisms: all baptisms & thanksgivings.

Marriages: marriages and services of prayer & dedication after civil marriages.

Funerals: those held in church & at crematoria/cemeteries.

Because of pandemic-related church closures, Easter figures were not collected in 2020.

Census data: taken from the 2011 national Census and the 2018 population update. **Deprivation statistics:** IMD taken from the English Indices of Deprivation, published by the Ministry of Housing, Communities & Local Government, Sept 2019.

The above statistics have been mapped onto parish boundaries so are approximations. For more information, see:

https://www.churchofengland.org/researchandstats

Follow us on Twitter: @cofestats

